FlexPay Subscription API v3

Author:	Verotel IT Services
Related documents:	FlexPay Purchase v3 API

Document History

No.	Description	Changed by:	Date:
1.0	Document created	Verotel IT Services	14/4/2015
1.0.1	Corrections in text	Verotel IT Services	11/5/2015

Table of contents

Intr	oduction	2
Setu	лр	2
Flex	Pay Subscription interactions	4
	A new subscription order starts with a subscription "startorder" request	4
	Once the initial transaction is successfully processed the enduser is redirected to the "success URL"	4
	Successful initial sale postback ("OK data") is sent in the background	5
	The follow-up actions depend on the subscription type	5
	Postback summary	5
	Sale status request	6
Tec	hnical details	7
	Constructing subscription "startorder" request	7
	Data posted to success URL upon the FlexPay Subscription transaction (OK data)	8
	'OK data' postback call	9
	'Rebill' Postback call	9
	'Cancel' Postback call	.10
	'Uncancel' Postback call	.10
	'Extend' Postback call	.11
	'Expiry' Postback call	.11
	FlexPay status page request	.12
С	alculating signature	. 14



Introduction

FlexPay API allows dynamically set parameters for Verotel Order Pages. This is especially useful when integrating with eCommerce or other systems which use dynamic pricing.

FlexPay version 3 offers two types of orders:

- purchase
- subscription

The main difference between purchase and subscription is that **subscription** has some duration - a time period - for which it is active while **purchase** is just a simple one-off sale.

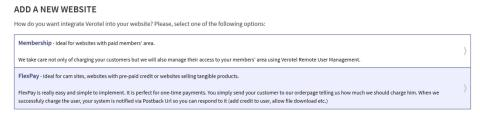
The subscriptions can be of two types:

- "one-time" subscriptions simply expire after a given time.
- "recurring" subscriptions Verotel will attempt to rebill the buyer periodically until the subscription is cancelled or terminated. Recurring subscriptions can have a trial period.

This document provides the description of v3 FlexPay Subscription API.

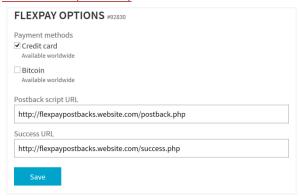
Setup

• Create a FlexPay website in *Control Center > Setup Websites*. From the *Website detail* page you will now have access to several configuration options.



• Configure the "Postback script" and the "Success page" URLs in FlexPay options page.

(SEE POSTBACK SUMMARY AND DATA POSTED TO SUCCESS URL UPON THE FLEXPAY SUBSCRIPTION TRANSACTION (OK DATA)





 As subscription FlexPay only supports Credit card payment method, this method needs to be enabled in order for the "startorder" request to work.

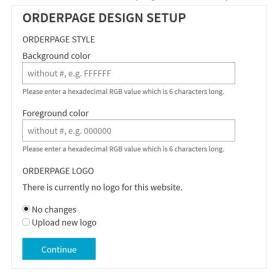
FLEXPAY OPTIONS #64233



Get the FlexPay "Signature Key" - this can be found on the same page. This key is used for
calculating signatures to ensure integrity of data in requests and postbacks (<u>SEE CALCULATING</u>
<u>SIGNATURE</u>).

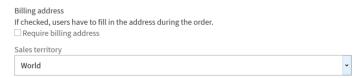


Customize the order page to match your website design



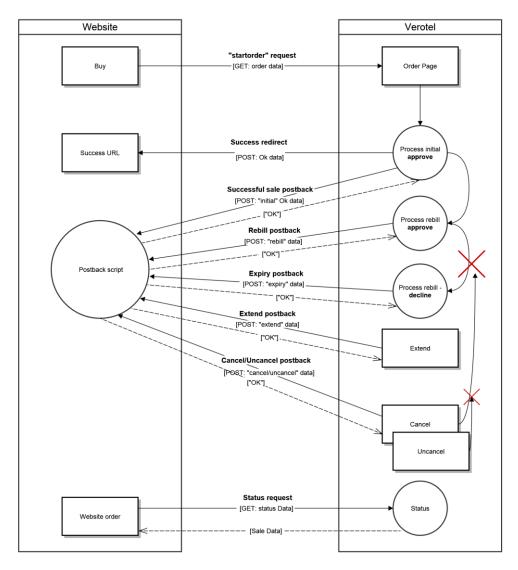
• Additionally you can require the buyers to enter their billing address by enabling this option in the *Orderpage options* section. You can also restrict sales to one of the predefined territories.

ORDERPAGE OPTIONS



• NEXT: Integrate the Verotel OrderPage to your website.

FlexPay Subscription interactions



While FlexPay purchase is a once-off operation without any active time period, subscription has a duration for which it is active.

During this period Verotel system sends various postback calls notifying the webmaster's system about the subscription state. If the subscription is recurring, Verotel system manages periodical charges (rebills) of the buyer's credit card.

A new subscription order starts with a subscription "startorder" request

The "startorder" subscription request is used to redirect buyer to the Verotel Order Page in order to process subscription with a given amount, duration and currency.

SEE "CONSTRUCTING SUBSCRIPTION "STARTORDER" REQUEST"

Once the initial transaction is successfully processed the enduser is redirected to the "success URL"

Verotel system also sends a set of data ("OK data") describing the sale along as HTTP parameters.

SEE "DATA POSTED TO SUCCESS URL UPON THE FLEXPAY SUBSCRIPTION TRANSACTION (OK DATA)"



Successful initial sale postback ("OK data") is sent in the background

The "initial" OK data postback is sent to the nominated "Postback URL" immediately after the sale has been processed.

The postback is sent only for successfully approved transactions. The data in the postback provide essential information about the sale. If more information is needed, for example billing address or email address of the buyer, the merchant should <u>query the status page</u>.

Important: The Verotel system expects "**OK**" response otherwise an automated refund will be issued (for Credit Card payments).

SEE "'OK DATA' POSTBACK CALL"

The follow-up actions depend on the subscription type

If the subscription is "one-time"

- a) Subscription will expire after the given period (subscription can also be terminated, by performing refund or in case Verotel receives a chargeback request) and the "expiry" postback is sent to inform the webmaster's system about the "end-of-life" event. (SEE "'EXPIRY' POSTBACK CALL")
- b) If the webmaster or Verotel staff extend the subscription from Verotel Control Center then the "extend" postback is sent. (See "'Cancel' Postback Call")

If the subscription is "recurring"

- a) Verotel system will attempt to rebill the enduser again at the end of the current period. If the rebill is successful the website will receive "rebill" postback.
 (SEE "'REBILL' POSTBACK CALL")
- b) The "expiry" postback is sent in case the last rebill got declined or the next rebill was cancelled and the subscription ended. (And of course subscription can also be terminated by performing refund or Verotel receives a chargeback request). (SEE "'EXPIRY' POSTBACK CALL")
- c) Enduser, Merchant or Verotel staff can cancel further rebills in this case the "cancel" postback gets sent and the subscription expires at the end of the current active period. (SEE "'CANCEL' POSTBACK CALL")

The cancel action can be reverted by Verotel staff in which case the "**uncancel**" postback informs the webmaster's website and there will be again a rebill at the end of the current rebill period. (SEE "'UNCANCEL' POSTBACK CALL")

Postback summary

- "initial" Successful sale informs about a successful initial transaction
- "extend" is sent when subscription duration is manually extended either by the webmaster or Verotel support staff
- "expiry" is sent when a subscription is terminated and ends.

Recurring subscription specific postbacks

- "<u>rebill</u>" informs about a successful rebill in the case of recurring subscription
- "cancel" is sent when the recurring subscription rebill is cancelled by enduser, webmaster or Verotel support. This means that although the subscription



- might still be active, there will be no more rebills in the future and the subscription will expire at the end of the current period.
- "uncancel" is sent in case the subscription cancel gets reverted by Verotel support.

Sale status request

Although it is an optional step, we recommend that you cross check the received data with the Verotel Status service. You need send the Verotel transaction ID or the sale Reference ID (if you have provided one in the "**startorder**" request) to the Verotel status script in order to verify the status of the transaction. Usually, this extra check is performed before the buyer is informed that the transaction was successfully processed. The Verotel Status service can be used anytime after the transaction took place and it will give you information about the current state of the subscription. (SEE "FLEXPAY STATUS PAGE REQUEST")



Technical details

Constructing subscription "startorder" request

The FlexPay subscription call is used to redirect the buyer to the Verotel Order Page in order to process one-time or recurring payment subscriptions.

The "startorder" request for FlexPay purchase consists of number of parameters passed to "https://secure.verotel.com/startorder?" and secured by a signature.

The "subscriptionType" parameter specifies which of the two subscription types is to be created:

- "one-time" subscriptions simply expire after the time specified in "period" parameter.
- "recurring" subscriptions will attempt to rebill the buyer in order to stay active.
 The initial period can have different price and duration (set via "trialPeriod" and "trialAmount" parameters) then the following rebill periods (specified in "period" and "priceAmount" parameters).

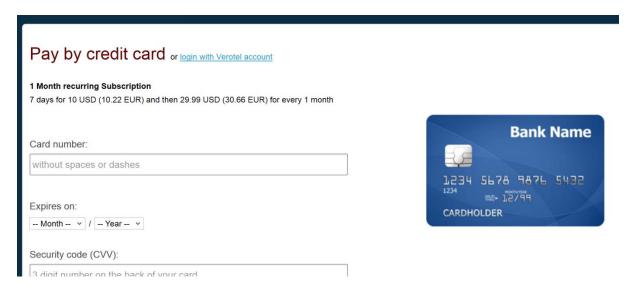
Parameter	Туре	Optional / Mandatory	Description
version	number	mandatory	version of the flexpay call, "3" for this version
shopID	number	mandatory	numerical ID of the shop or website in the Verotel system
type	string	mandatory	"subscription"
subscriptionType	string	mandatory	"one-time" or "recurring"
priceAmount	number	mandatory	amount to be processed in nnn.nn format
priceCurrency	string	mandatory	3 char ISO code, must be one of the Sale currencies (USD, EUR, GBP, AUD, CAD, CHF, DKK, NOK, SEK)
period	string	mandatory	duration in ISO8601 format, for example: P30D
trialAmount	number	optional	amount to be processed in nnn.nn format for the initial trial period
trialPeriod	string	optional	duration in ISO8601 format, for example: P30D
name	string	optional	name of the subscription. Text is displayed on the order page
referenceID	string	optional	Merchant's reference identifier. It must be unique if provided
custom1	string	optional	pass-through variable - max 255 printable characters
custom2	string	optional	pass-through variable - max 255 printable characters
custom3	string	optional	pass-through variable - max 255 printable characters
email	string	optional	email of the buyer. If not set, it will be collected on the Order Page NOTE: email is excluded from signature calculations
paymentMethod	string	optional	payment method, only " CC " is currently supported for subscriptions;
signature	string	optional	security token to verify the integrity of the postback data (<u>SEE CALCULATING SIGNATURE</u>)



Example "startorder" request:

https://secure.verotel.com/startorder?name=1+Month+recurring+Subscription&period=P1M&priceAmount=29.99&priceCurrency=USD&shopID=64233&type=subscription&subscriptionType=recurring&trialAmount=10&trialPeriod=P7D&version=3&signature=a1eaced551d406f0227e32759e743c6b5269f7e3

Opens the Order Page for sale which will be recurring every 1 month and has a 7 day trial period:



Data posted to success URL upon the FlexPay Subscription transaction (OK data)

After a successful transaction, the buyer is redirected to a nominated "Success URL" and a set of data describing the sale is sent along as HTTP parameters.

Parameter	Туре	Description
shopID	number	website id
type	string	"subscription"
subscriptionType	string	"one-time" or "recurring"
event	string	"initial"
referenceID	string	Merchant's reference identifier if provided.
saleID	number	identifier of the sale in the Verotel system
priceAmount	number	amount processed in nnn.nn format
priceCurrency	string	3 char ISO code of the Sale currency
period	number	subscription duration in ISO8601 format
trialAmount	number	amount processed in nnn.nn format for the initial trial period
trialPeriod	string	duration in ISO8601 format
expiresOn or	date	date of next rebill or expiry date [yyyy-mm-dd]
nextChargeOn		e.g "2015-04-24"
custom1	string	pass-through variable - max 255 printable characters
custom2	string	pass-through variable - max 255 printable characters
custom3	string	pass-through variable - max 255 printable characters
paymentMethod	string	used payment method
signature	string	security token to verify the integrity of the postback data (SEE CALCULATING SIGNATURE)



'OK data' postback call

OK data postback is sent to the postback URL immediately after the sale has been processed.

OK data is sent only for successfully approved transactions. The data in the postback provide essential information about the sale. If more information is needed, for example billing address or email address of the buyer, the merchant should query the <u>status_page</u>.

Important: The Verotel system expects "**OK**" response otherwise an automated refund will be issued.

Parameter	Туре	Description
shopID	number	numerical ID of the shop or website in the Verotel system
type	string	"subscription"
subscriptionType	string	"one-time" or "recurring"
event	string	"initial"
referenceID	string	merchant reference identifier. It must be unique if provided
saleID	number	identifier of the sale in the Verotel system
priceAmount	number	amount to be processed in nnn.nn format
priceCurrency	string	3 char ISO code of the Sale currency
period	number	duration in ISO8601 format, for example P30D
trialAmount	number	amount charged for the trial period, nnn.nn format.
trialPeriod	string	duration in ISO8601 format, for example P30D
expiresOn or nextChargeOn	date	date when the cancelled or one-time subscription expires, or date of the next planned rebill [yyyy-mm-dd] e.g "2015-04-24"
custom1	string	pass-through variable - max 255 printable characters
custom2	string	pass-through variable - max 255 printable characters
custom3	string	pass-through variable - max 255 printable characters
paymentMethod	string	payment method used for the payment, currently only "CC".
signature	string	security token to verify the integrity of the postback data (SEE CALCULATING SIGNATURE)

'Rebill' Postback call

Rebill postback call is sent to the merchant's URL immediately after a successful rebill transaction.

Parameter	Туре	Description
shopID	number	numerical ID of the shop or website in the Verotel system
type	string	"subscription"
subscriptionType	string	"recurring"
event	string	"rebill"
referenceID	string	Merchant's reference identifier if provided
saleID	number	identifier of the sale in the Verotel system
amount	number	amount processed in nnn.nn format
currency	string	3 char ISO code of the Sale currency
nextChargeOn	date	date of the next planned rebill [yyyy-mm-dd] e.g "2015-04-24"
subscriptionPhase	string	"normal" (or "discounted" if cancel discount was accepted - not yet supported)
custom1	string	pass-through variable - max 255 printable characters
custom2	string	pass-through variable - max 255 printable characters
custom3	string	pass-through variable - max 255 printable characters
paymentMethod	string	payment method used for the payment, currently only "CC" is



Parameter	Туре	Description
		possible.
signature	string	security token to verify the integrity of the postback data (SEE
		CALCULATING SIGNATURE

'Cancel' Postback call

Cancel postback call is sent to the merchant's URL after the subscription is cancelled by the buyer, merchant, Verotel support or by the system.

Parameter	Туре	Description
shopID	number	numerical ID of the shop or website in the Verotel system
type	string	"subscription"
subscriptionType	string	"recurring"
event	string	"cancel"
referenceID	string	merchant reference identifier if provided
saleID	number	identifier of the sale in the Verotel system
expiresOn	date	date when the cancelled subscription expires [yyyy-mm-dd] e.g "2015-04-24"
subscriptionPhase	string	"trial", "normal" (or "discounted" if cancel discount was accepted - not yet supported)
cancelledBy	string	"user", "support", "merchant", or "system"
custom1	string	pass-through variable - max 255 printable characters
custom2	string	pass-through variable - max 255 printable characters
custom3	string	pass-through variable - max 255 printable characters
signature	string	security token to verify the integrity of the postback data (SEE CALCULATING SIGNATURE)

'Uncancel' Postback call

Occasionally, buyers wish to revert cancellation of their subscription. Uncancel can be done only by Verotel support. The postback call is sent to the merchant's postback URL immediately after the subscription was uncancelled.

Parameter	Туре	Description
shopID	number	numerical ID of the shop or website in the Verotel system
type	string	"subscription"
subscriptionType	string	"recurring"
event	string	"uncancel"
referenceID	string	merchant reference identifier. It must be unique if provided
saleID	number	identifier of the sale in the Verotel system
nextChargeOn	date	date of the next planned rebill
subscriptionPhase	string	"trial", "normal" (or "discounted" if cancel discount was accepted
		- not yet supported)
uncancelledBy	string	"support"
custom1	string	pass-through variable - max 255 printable characters
custom2	string	pass-through variable - max 255 printable characters
custom3	string	pass-through variable - max 255 printable characters
signature	string	security token to verify the integrity of the postback data (SEE
		CALCULATING SIGNATURE



'Extend' Postback call

Merchant or Verotel support may grant extra days to an active subscription. This means that the expiration date or the date of the next planned rebill gets shifted by number of days to the future. The extend postback is then sent to merchant's postback URL to notify the merchant about that the subscription got extended.

Parameter	Туре	Description
shopID	number	numerical ID of the shop or website in the Verotel system
type	string	"subscription"
subscriptionType	string	"one-time" or "recurring"
event	string	"extend"
referenceID	string	merchant reference identifier if provided
saleID	number	identifier of the sale in the Verotel system
nextChargeOn or	date	date when cancelled or one-time subscription expires, or date of
expiresOn		the next planned rebill [yyyy-mm-dd]
		e.g "2015-04-24"
subscriptionPhase	string	"trial", "normal" (or "discounted" if cancel discount was accepted
		- not yet supported)
custom1	string	pass-through variable - max 255 printable characters
custom2	string	pass-through variable - max 255 printable characters
custom3	string	pass-through variable - max 255 printable characters
signature	string	security token to verify the integrity of the postback data (SEE
		CALCULATING SIGNATURE)

'Expiry' Postback call

Expiry postback call is sent to the merchant's postback URL when the subscription gets terminated. The reason for the termination could be the end of a cancelled subscription, declined rebill transaction, refund, chargeback or termination by Verotel support or the merchant.

Parameter	Туре	Description
shopID	number	numerical ID of the shop or website in the Verotel system
type	string	"subscription"
subscriptionType	string	"recurring" or "one-time"
event	string	"expiry"
referenceID	string	Merchant's reference identifier if provided
saleID	number	identifier of the sale in the Verotel system
custom1	string	pass-through variable - max 255 printable characters
custom2	string	pass-through variable - max 255 printable characters
custom3	string	pass-through variable - max 255 printable characters
signature	string	security token to verify the integrity of the postback data (SEE
		CALCULATING SIGNATURE

FlexPay status page request

A status of a sale made with a FlexPay API can be reviewed by querying the status page. Status page provides complete information about the sale, the buyer, and its status.

Status request URL: "https://secure.verotel.com/status/order?" followed by parameters in the table bellow:

GET parameters in response	Description
version	Version of the Verotel Purchase OrderPage protocol. Currently "1", "2" or "3"
shopID	numerical ID of the website or shop in Verotel system
referenceID (optional)	Merchant's reference identifier if provided
saleID (optional)	Verotel saleID identifier (referenceID or saleID must be posted)
signature	SHA-1 hash generated on data listed above and Merchant's private key stringsha1_hex(signatureKey + ":referenceID=" + referenceID + ":saleID=" + saleID + ":shopID=" + shopID + ":version=" + version)

Example:

https://secure.verotel.com/status/order?saleID=7285297&shopID=64233&version=3&signature=c36189e5c5ec38e4b51416dcacd6d1d5c715d6a9

Flexpay Subscription Status response:

The date returned to the status request is in plain-text and contains lines with parameterName, colon, parameterValue:

Output parameter name	Description
response	search response code:
	"FOUND" - purchase record found and returned
	"NOTFOUND" - purchase not found
	"ERROR" - error (see 'error' key)
description	Product description text
error	error message (for response=ERROR)
expired	"yes" or "no"
saleID	a unique identifier of the transaction in Verotel System
shopID	numerical ID of the website or shop in Verotel system
paymentMethod	an identifier of payment method that was used for the transaction.
	Currently can be "Credit Card"
priceAmount	amount to be processed. in nnn.nn format
priceCurrency	3 char ISO code of the Sale currency
period	duration in ISO8601 format, for example: P30D
referenceID	Merchant's reference identifier if provided
subscriptionType	"recurring" or "one-time"
subscriptionPhase	"trial", "normal" or "discounted"
type	"subscription"
name	name of the buyer
email	email address of the buyer



Output parameter name	Description
country	selected or detected country ISO code (ISO 3166-1-alpha-2 code)
expiresOn or nextChargeOn	date when the cancelled or one-time subscription expires, or date of the next planned rebill [dd-mmm-yyyy hh:mm:ss] e.g. <i>16-APR-2014 09:20:23</i>
cancelled	yes/no
cancelledOn	date of cancel [dd-mmm-yyyy hh:mm:ss] e.g. 16-APR-2014 09:20:23
cancelledBy	"user, "support", "merchant" or "system"
discountPrice	if cancel discount was accepted, the price after discount
createdOn	Timestamp of sale creation (dd-mmm-yyyy hh:mm:ss) e.g. 16-APR-2014 09:20:23
saleResult	purchase processing result ("APPROVED")
billingAddr_fullName	billing address: full name field value
billingAddr_company	billing address: company field value
billingAddr_addressLine1	billing address: 1st line field value
billingAddr_addressLine2	billing address: 2nd line field value
billingAddr_city	billing address: city name
billingAddr_zip:	billing address: zip code / postal code
billingAddr_state	billing address: US state code (ISO 3166-2)
billingAddr_country	billing address: country ISO code (ISO 3166-1-alpha-2 code)

Example response:

response: FOUND

shopID: 64233

paymentMethod: Credit Card

priceAmount: 51.20
priceCurrency: EUR

period: P1M

trialAmount: 2.95 trialPeriod: P3D

type: subscription

subscriptionType: recurring

description: some description of product

referenceID: AX62362I3

saleID: 13029033

createdOn: 27-DEC-2014 03:22:12

saleResult: APPROVED
name: John Black

email: black@example.com

country: GB

subscriptionPhase: trial

expired: no

expiresOn: 30-DEC-2015

cancelled: yes

cancelledOn: 28-DEC-2014

cancelledBy: user
discountPrice: 3.95

billingAddr fullName: John Black

```
billingAddr_company:
billingAddr_addressLine1: Longstreet 3782/13
billingAddr_addressLine2:
billingAddr_city: London
billingAddr_zip: 73811
billingAddr_state:
billingAddr_country: GB
```

Calculating signature

The signature used in FlexPay requests and postbacks is calculated as SHA-1 hash (hexadecimal output) from the request parameters.

The first parameter has to be your signature Key, followed by the parameters ordered alphabetically by their names.

Optional arguments that are used (have value) must be contained in the signature calculation. Optional arguments that are not used must not be contained in the signature calculation.

The email parameter in "startorder" request is not included in the signature calculations.

It is mandatory to convert arguments values into UTF-8 before computing the signature.

e.g.

```
signature = sha1_hex( signatureKey + ":name=" + name + ":period=" + period + ":priceAmount=" + priceAmount + ":priceCurrency=" + priceCurrency + ":referenceID=" + referenceID + ":shopID=" + shopID + ":subscriptionType=" + subscriptionType + ":type=" + type + ":version=" + version )
```

Example calculation:

Parameter	Value
(signatureKey)	BddJxtUBkDgFB9kj7Zwguxde4gAqha
name	1 Month Subscription
period	P1M
priceAmount	9.99
priceCurrency	USD
custom1	ххуугг
subscriptionType	one-time
type	recurring
version	3

signature = sha1_hex (BddJxtUBkDgFB9kj7Zwguxde4gAqha:custom1=xxyyzz:name=1 Month Subscription:period=P1M:priceAmount=9.99:priceCurrency=USD:shopID=64233:subscriptionType=one-time:type=subscription:version=3) => 721858402a06cf4315feef7e6ee163c05b4664d1

The FlexPay subscription request then is:

https://secure.verotel.com/startorder?custom1=xxyyzz&name=1+Month+Subscription&period=P1M&priceAmount=9.99&priceCurrency=USD&shopID=64233&subscriptionType=one-time&type=subscription&version=3&signature=721858402a06cf4315feef7e6ee163c05b4664d1

